PLATINUM PERSPECTIVES



Quantifying the impact of semiconductor constraints

Uncertainty regarding the global semiconductor shortage increases downside risk for automotive demand for all PGMs. However, our analysis suggests that automaker efforts to protect higher margin product lines protects platinum demand more than palladium.

Global automotive manufacturing has been experiencing supply chain challenges, including the well-publicised global semiconductor shortage. The shortage stems from increased demand for personal electronic equipment since 2020, exacerbated by COVID related semiconductor production disruption and shutdowns in 2020 and 2021. In response, automakers have suspended production lines, and/or limited the availability of optional extras (e.g. automatic handbrakes) to reduce per-vehicle semi-conductor requirements. Automotive production challenges are reportedly more acute in North America and Asia, than in Europe, which is potentially more detrimental for palladium than platinum.

Uncertainties around the duration of supply chain challenges as well as automaker ability to thrift semi-conductors to support vehicle production numbers, are leading to a wide range of global vehicle production estimates for 2021-2023. We will update our 2021 forecast in the next *Platinum Quarterly* (on November 24th), but we present below a range of vehicle production scenarios and the flow-through impact on platinum and palladium demand, as well as sensitivities in that demand to changes in the global vehicle product mix.

Trevor Raymond

Director of Research +44 203 696 8772

traymond@platinuminvestment.com

Edward Sterck

Analyst, Research +44 203 696 8786

esterck@platinuminvestment.com

Brendan Clifford

Head of Institutional Distribution +44 203 696 8778

bclifford@platinuminvestment.com

World Platinum Investment Council

www.platinuminvestment.com

Foxglove House, 166 Piccadilly

London W1J 9EF

September 2021

Global vehicle production scenarios and corresponding variations in platinum and palladium automotive demand vs. base case estimates, Light Vehicle (LV) + Heavy Duty (HD)

Changes in PGM automotive demand with changes in vehicle production (LV + HD)

		2021F	2022F	2023F
Low Disruption (WPIC Scenario)	(M Units)	86.0	95.0	93.0
Base (Fitch Solutions)*	(M Units)	85.4	89.3	92.2
High Disruption (WPIC Scenario)	(M Units)	82.0	85.0	94.0
Low Disruption Platinum Variance	(koz)	+19	+212	+29
High Disruption Platinum Variance	(koz)	-116	-157	+66
Low Disruption Palladium Variance	(koz)	+60	+385	+83
High Disruption Palladium Variance	(koz)	-361	-458	+190

Source: Metals Focus, LMC Automotive, Johnson Matthey, Fitch Solutions, WIPC Research, *Fitch Solutions vehicle production estimates used as the basis for the trend in vehicle production outlook and matched with WPIC PQ'Q2 2021 estimate for automotive platinum demand in 2021.

Absolute change in PGM automotive demand per 1M change in total vehicle production (LV+HD), and sensitivities to changes in LV vs. HD production mix



Source: Metals Focus, Johnson Matthey, WPIC Research, ** Product mix sensitivity ranges reflect automaker efforts to direct semiconductor supplies to protect higher margin product lines (large LV & HD), typically favourable for platinum demand, vs. constraints forcing prioritisation of LV output (more favourable to palladium demand).

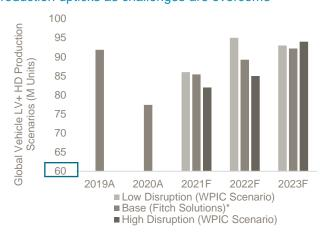
A key assumption in our vehicle production scenarios is that consumer demand remains unchanged despite supply constraints, thus we anticipate automakers respond to pent up demand as supply chain challenges ease. The spread in automotive platinum demand between the scenarios is as much as 369koz in 2022 compared to 843koz for palladium. Beyond the automotive production scenarios, there is also scope for vehicle manufacturers to prioritise higher margin products, which are typically more favourable for platinum demand. To put this into context, our base case estimate is for a 35koz variation in platinum demand for every 1M change in global auto production, if cuts are spread evenly across all product lines. This shrinks to 28koz/million vehicle reduction, if automakers prioritise producing higher margin, platinum utilising vehicles. The corresponding move in palladium would be an increase from 105koz to 109koz, highlighting that palladium is less sensitive to changes in the vehicle production mix than platinum.

The key conclusion is that palladium appears more vulnerable platinum to vehicle production downside risks due to a) greater supply chain challenges in the US and Asia, and b) a likely desire for OEMs to protect production of higher margin typically vehicles, which utilise platinum. Importantly, this is probably only easing, but not eliminating palladium's undersupply challenges. Most importantly, the chip shortage adds less to any platinum oversupply estimates for 2021 than the market might be assuming.

Platinum's attraction as an investment asset arises from:

- Supply severely constrained for three more years despite some new investment in mining capacity
- Platinum price is near all-time lows relative to gold and near record lows relative to palladium
- Automotive PGM demand growth should continue due to increasingly restrictive emissions rules
- Market balance and price mismatches between palladium and platinum drives substitution
- Investment demand is softer after two record years but price and fundamentals remain attractive

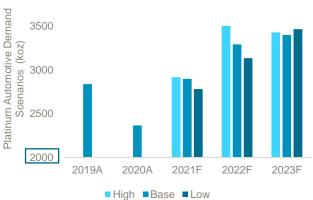
Figure 1: Consumer vehicle demand is expected to remain unchanged despite supply constraints, leading to production upticks as challenges are overcome



assuming the HD/LV mix matches recent years 3500

Figure 2: Platinum automotive demand response is

similar to changes in vehicle production volumes,

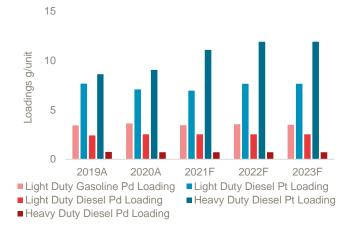


used as the basis for the trend in vehicle production outlook

Source: OICA, Fitch Solutions, WPIC Research, *Fitch Solutions vehicle production estimates

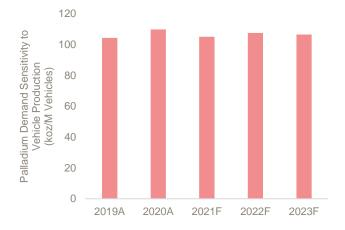
Figure 3: ...but if automakers can direct chips to higher

margin vehicle categories (large LV and HD) platinum volumes benefit vs. palladium (varies per region)



Source: WPIC Research

Figure 5: Average palladium loadings are estimated to remain more constant...



Source: Metals Focus, Johnson Matthey, WPIC Research

Figure 4: The full introduction of China VI is expected to increase global average platinum loadings, and this is before substitution in light duty gasoline vehicles



Source: WPIC Research

Figure 6: ...and Palladium automotive demand is estimated to show less sensitivity to the LV/HD vehicle mix



Source: Metals Focus, Johnson Matthey, WPIC Research

Source: Metals Focus, Johnson Matthey, WPIC Research

IMPORTANT NOTICE AND DISCLAIMER: This publication is general and solely for educational purposes. The publisher, The World Platinum Investment Council, has been formed by the world's leading platinum producers to develop the market for platinum investment demand. Its mission is to stimulate investor demand for physical platinum through both actionable insights and targeted development: providing investors with the information to support informed decisions regarding platinum; working with financial institutions and market participants to develop products and channels that investors need.

This publication is not, and should not be construed to be, an offer to sell or a solicitation of an offer to buy any security. With this publication, the publisher does not intend to transmit any order for, arrange for, advise on, act as agent in relation to, or otherwise facilitate any transaction involving securities or commodities regardless of whether such are otherwise referenced in it. This publication is not intended to provide tax, legal, or investment advice and nothing in it should be construed as a recommendation to buy, sell, or hold any investment or security or to engage in any investment strategy or transaction. The publisher is not, and does not purport to be, a broker-dealer, a registered investment advisor, or otherwise registered under the laws of the United States or the United Kingdom, including under the Financial Services and Markets Act 2000 or Senior Managers and Certifications Regime or by the Financial Conduct Authority.

This publication is not, and should not be construed to be, personalized investment advice directed to or appropriate for any particular investor. Any investment should be made only after consulting a professional investment advisor. You are solely responsible for determining whether any investment, investment strategy, security or related transaction is appropriate for you based on your investment objectives, financial circumstances and risk tolerance. You should consult your business, legal, tax or accounting advisors regarding your specific business, legal or tax situation or circumstances.

The information on which this publication is based is believed to be reliable. Nevertheless, the publisher cannot guarantee the accuracy or completeness of the information. This publication contains forward-looking statements, including statements regarding expected continual growth of the industry. The publisher notes that statements contained in the publication that look forward in time, which include everything other than historical information, involve risks and uncertainties that may affect actual results. The logos, services marks and trademarks of the World Platinum Investment Council are owned exclusively by it. All other trademarks used in this publication are the property of their respective trademark holders. The publisher is not affiliated, connected, or associated with, and is not sponsored, approved, or originated by, the trademark holders unless otherwise stated. No claim is made by the publisher to any rights in any third-party trademarks

WPIC Research MiFID II Status

The World Platinum Investment Council (WPIC) has undertaken an internal and external review of its content and services for MiFID II. As a result, WPIC highlights the following to the recipients of its research services, and their Compliance/Legal departments:

WPIC research content falls clearly within the Minor Non-Monetary Benefit Category and can continue to be consumed by all asset managers free of charge. WPIC research can be freely shared across investment organisations.

- 1. WPIC does not conduct any financial instrument execution business. WPIC does not have any market making, sales trading, trading or share dealing activity. (No possible inducement).
- 2. WPIC content is disseminated widely and made available to all interested parties through a range of different channels, therefore qualifying as a "Minor Non-Monetary Benefit" under MiFID II (ESMA/FCA/AMF). WPIC research is made freely available through the WPIC website. WPIC does not have any permissioning requirements on research aggregation platforms.
- 3. WPIC does not, and will not seek, any payment from consumers of our research services. WPIC makes it clear to institutional investors that it does not seek payment from them for our freely available content.

More detailed information is available on the WPIC website: http://www.platinuminvestment.com/investment-research/mifid-ii