PLATINUM PERSPECTIVES

Is platinum's 'strong performance' in 2019 about price or supply-demand fundamentals?

Precious metals prices and ETF investment are having a stellar year as capital market uncertainty, including negative interest rates, and geopolitics combine to lift investor interest and ownership.

Platinum investment demand has the highest growth rate with ETF holdings up 38% or 919 koz to a record 3.28 moz in 2019 to date. By comparison, gold and silver ETF holdings are up 13% or 9.1 moz to 80 moz and 19% or 97.2 moz to 621 moz respectively. Against this trend, palladium ETF holdings declined 20% or 146 koz to 577 koz (see chart below left).

The platinum price gain of 20% this year is similar to that of gold (+19%) and silver (+20%) but palladium is up 31%. Many commentators argue that palladium is up due to favourable supply-demand fundamentals, while the rise in the prices of gold and silver are due to these metals' attraction as an alternative to negative yielding assets. However, many of the same commentators believe platinum's fundamentals remain poor and its price rise is solely due to investors who missed the early gold price rise and used platinum futures as a proxy. We agree that large macro funds have new exposure to platinum and believe that the strong historic correlation between changes in the short-term platinum price and changes in NYMEX futures positioning still holds, but at what point do platinum's supply-demand fundamentals become relevant?

Trevor Raymond

Director of Research +44 203 696 8772

traymond@platinuminvestment.com

Brendan Clifford

Manager, Investor Development +44 203 696 8778

bclifford@platinuminvestment.com

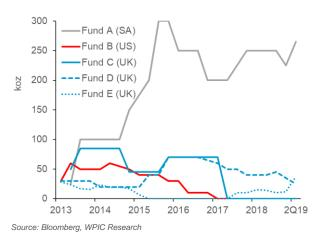
World Platinum Investment Council
www.platinuminvestment.com
64 St James's Street
London SW1A 1NF

September 2019

Precious metal ETF holdings (indexed to 100 on 1 January 2019) show platinum's performance in 2019 to date.



Large institutional ownership of platinum ETFs, as seen in 2019, are typically held for 2-3 years



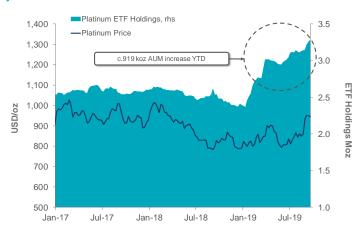
Changes in NYMEX managed-money platinum futures in 2019 reflect strong speculative interest (see Figure 2 on page 2). This net speculative futures position increased by over 2.4 moz between June and September (-1.15 moz net short on 25 June to +1.25 moz net long on 17 September) and the platinum price gained \$131/oz over the same period.

While the strong platinum investment demand in H1'19 led to the reduced platinum surplus forecast in 2019 of 345 koz, down from 675 koz in 2018, the nature of H1'19 ETF buying is far more important. The chart above right, shows that the type of funds responsible for the 919 koz increase typically hold positions for 2 to 3 years. Consequently, we believe this tighter market increases the relevance of fundamentals to price. With the platinum price at historically large discounts to both gold (\$577/oz discount) and to palladium (\$723/oz discount) we expect further growth in investment demand for the remainder of this year as investors continue to factor platinum's relatively low price and improving supply-demand outlook.

Platinum's attraction as an investment asset arises from:

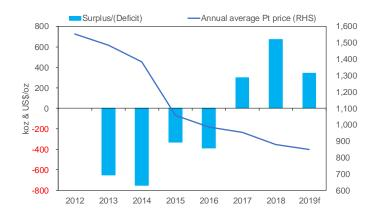
- Supply is relatively constrained with limited investment in new platinum group metal (PGM) mines
- Platinum price is near all-time lows relative to gold and palladium
- Total PGM demand growth should continue due to increasingly restrictive emissions rules
- Market balance mismatches between palladium and platinum argues for substitution
- Investment demand has surged as institutions begin to factor low price and positive fundamental outlook

Figure 1: Platinum's ETF holdings increased by 919 koz year-to-date



Source: Bloomberg, WPIC Research, as at 26 September 2019

Figure 3: Platinum annual market balance and average metal price



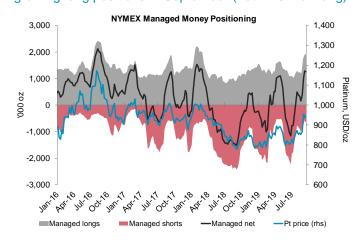
Source: SFA (Oxford), Bloomberg, WPIC Research, as at 26 September 2019

Figure 5: As with platinum's deep discount to palladium, the discount to gold remains historically steep



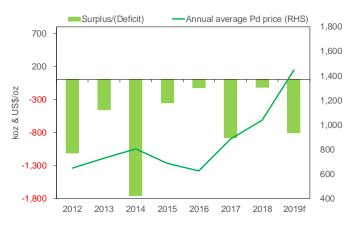
Source: Bloomberg, WPIC Research, as at 26 September 2019

Figure 2: NYMEX positioning shows easing short- and growing long positions in September (net 1.25 Moz long)



Source: Bloomberg, WPIC Research, as at 17 September 2019

Figure 4: Palladium annual market balance and average metal price



Source: Johnson Matthey, WPIC Research, as at 26 September 2019

Figure 6: Palladium's price premium to platinum reflects a tight market and highlights the potential for substitution



Source: Bloomberg, WPIC research, as at 26 September 2019

IMPORTANT NOTICE AND DISCLAIMER: This publication is general and solely for educational purposes. The publisher, The World Platinum Investment Council, has been formed by the world's leading platinum producers to develop the market for platinum investment demand. Its mission is to stimulate investor demand for physical platinum through both actionable insights and targeted development: providing investors with the information to support informed decisions regarding platinum; working with financial institutions and market participants to develop products and channels that investors need.

This publication is not, and should not be construed to be, an offer to sell or a solicitation of an offer to buy any security. With this publication, the publisher does not intend to transmit any order for, arrange for, advise on, act as agent in relation to, or otherwise facilitate any transaction involving securities or commodities regardless of whether such are otherwise referenced in it. This publication is not intended to provide tax, legal, or investment advice and nothing in it should be construed as a recommendation to buy, sell, or hold any investment or security or to engage in any investment strategy or transaction. The publisher is not, and does not purport to be, a broker-dealer, a registered investment advisor, or otherwise registered under the laws of the United States or the United Kingdom, including under the Financial Services and Markets Act 2000 or Senior Managers and Certifications Regime or by the Financial Conduct Authority.

This publication is not, and should not be construed to be, personalized investment advice directed to or appropriate for any particular investor. Any investment should be made only after consulting a professional investment advisor. You are solely responsible for determining whether any investment, investment strategy, security or related transaction is appropriate for you based on your investment objectives, financial circumstances and risk tolerance. You should consult your business, legal, tax or accounting advisors regarding your specific business, legal or tax situation or circumstances.

The information on which this publication is based is believed to be reliable. Nevertheless, the publisher cannot guarantee the accuracy or completeness of the information. This publication contains forward-looking statements, including statements regarding expected continual growth of the industry. The publisher notes that statements contained in the publication that look forward in time, which include everything other than historical information, involve risks and uncertainties that may affect actual results. The logos, services marks and trademarks of the World Platinum Investment Council are owned exclusively by it. All other trademarks used in this publication are the property of their respective trademark holders. The publisher is not affiliated, connected, or associated with, and is not sponsored, approved, or originated by, the trademark holders unless otherwise stated. No claim is made by the publisher to any rights in any third-party trademarks

WPIC Research MiFID II Status

The World Platinum Investment Council (WPIC) has undertaken an internal and external review of its content and services for MiFID II. As a result, WPIC highlights the following to the recipients of its research services, and their Compliance/Legal departments:

WPIC research content falls clearly within the Minor Non-Monetary Benefit Category and can continue to be consumed by all asset managers free of charge. WPIC research can be freely shared across investment organisations.

- 1. WPIC does not conduct any financial instrument execution business. WPIC does not have any market making, sales trading, trading or share dealing activity. (No possible inducement).
- 2. WPIC content is disseminated widely and made available to all interested parties through a range of different channels, therefore qualifying as a "Minor Non-Monetary Benefit" under MiFID II (ESMA/FCA/AMF). WPIC research is made freely available through the WPIC website. WPIC does not have any permissioning requirements on research aggregation platforms.
- 3. WPIC does not, and will not seek, any payment from consumers of our research services. WPIC makes it clear to institutional investors that it does not seek payment from them for our freely available content.

More detailed information is available on the WPIC website: http://www.platinuminvestment.com/investment-research/mifid-ii