PLATINUM PERSPECTIVES



Platinum ETFs: an essential element of demand

Platinum ETFs, being physically backed, form an essential part of annual platinum demand as the vaulted allocated platinum bars backing them are purchased in the spot market. These ETFs, listed in North America, Europe, Asia and South Africa, have, on average, increased by over 240koz per annum since 2007 when the first platinum ETF was listed. Despite the total holdings of these ETFs remaining steady during the sustained and significant fall in the platinum price, many market commentators still suggest they represent a 'price threat' or overhang that justifies the low platinum price; some ignore them completely.

The annual net change in Platinum ETF holdings, or ETF demand, has averaged 245koz per annum with a peak of 985koz in 2013. The peak was due to the launch of a South African ETF at a time when local investment rules and a weakening currency greatly stimulated uptake. However, some analysts in the market do not include net investment into annual supply and demand numbers for platinum. Their reason for this is that investment flows are difficult to forecast with any degree of accuracy since this entails guessing what investors might do in the future. Consequently, analysis of the platinum market is sometimes defined in terms of an "industrial supply and demand balance". This definition excludes all investment flows of metal, so the result most often indicates a 'surplus'. This may make certain participants feel comfortable, as the platinum price has declined over the last few years and this theory could be seen to provide back-up, but it does feel like an artificially produced relationship.

Trevor Raymond
Director of Research
+44 203 696 8772
traymond@platinuminvestment.com

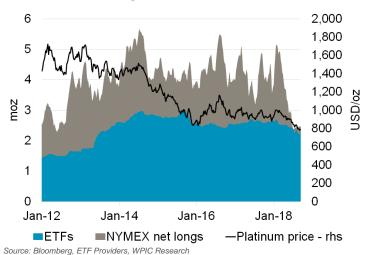
Brendan Clifford

Manager, Investor Development +44 203 696 8778 bclifford@platinuminvestment.com

World Platinum Investment Council
www.platinuminvestment.com
64 St James's Street
London SW1A 1NF

26 September 2018

Platinum ETFs holdings



Platinum ETF balances have grown steadily since 2007 and despite some concerns that they could be temporary in nature and rapidly flow back to the market, no major flow-back has occurred, despite extremely low prices. Actually, ETF ounces seem to be more long-lived than exhaust system ounces, c50% of which come back within 16 years, on average (due to recycling). It is not at all apparent from ETF holdings history that this metal is an overhang.

We anticipate that a rising platinum price will result in increased ETF holdings (as has happened in the past), and we do not expect them to be liquidated easily given the sticky nature of these holdings.

"Physically backed platinum ETFs hold c2.5Moz of metal currently. These holdings have been relatively stable despite the falling price in recent years."

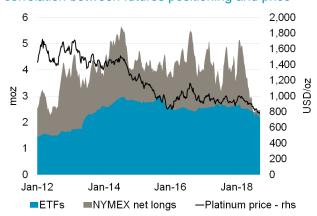


Platinum in six charts - September 2018

We believe there are many reasons supporting consideration of platinum as an investment asset:

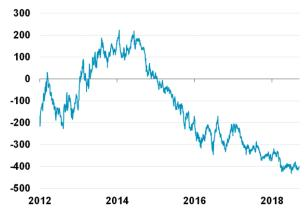
- Supply demand fundamentals are robust and ETF holdings are stable, despite price volatility
- Risks of supply declines are underestimated cost pressure and falling mining investment continue
- Downside risks to platinum automotive demand are overestimated
- Futures positioning follows sentiment with high correlation to price
- Platinum is undervalued against its past, its production cost, palladium and gold

Figure 1: ETF holdings stable despite price volatility; correlation between futures positioning and price



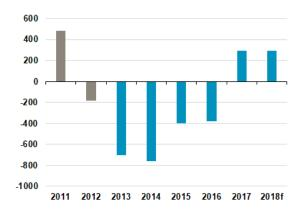
Source: Bloomberg, ETF providers, WPIC Research

Figure 2: Platinum discount to gold at an all-time high of c\$400/oz



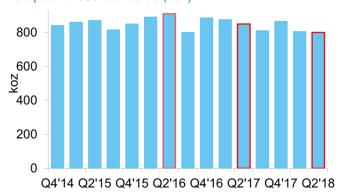
Source: Bloomberg, WPIC research

Figure 3: Platinum supply/demand balance (koz)



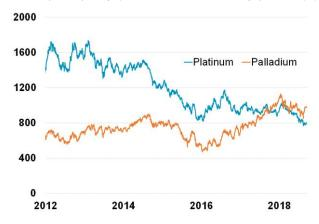
Source: Johnson Matthey, WPIC Platinum Quarterly Q2 2018, SFA (Oxford)

Figure 4: Automotive demand being impacted by falling European diesel car sales (koz)



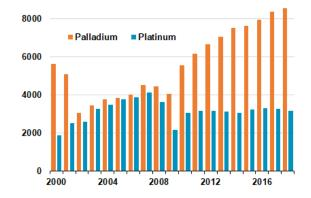
Source: WPIC Platinum Quarterly Q2 2018, SFA (Oxford)

Figure 5: Pt:Pd substitution ratio in gasoline cars of 1:1 drove price parity (90% of mined Pd is by-product) (\$/oz)



Source: Bloomberg

Figure 6: Platinum and palladium autocatalyst demand (koz) showing trends in use and substitution



Source: Johnson Matthey

IMPORTANT NOTICE AND DISCLAIMER: This publication is general and solely for educational purposes. The publisher, The World Platinum Investment Council, has been formed by the world's leading platinum producers to develop the market for platinum investment demand. Its mission is to stimulate investor demand for physical platinum through both actionable insights and targeted development: providing investors with the information to support informed decisions regarding platinum; working with financial institutions and market participants to develop products and channels that investors need.

This publication is not, and should not be construed to be, an offer to sell or a solicitation of an offer to buy any security. With this publication, the publisher does not intend to transmit any order for, arrange for, advise on, act as agent in relation to, or otherwise facilitate any transaction involving securities or commodities regardless of whether such are otherwise referenced in it. This publication is not intended to provide tax, legal, or investment advice and nothing in it should be construed as a recommendation to buy, sell, or hold any investment or security or to engage in any investment strategy or transaction. The publisher is not, and does not purport to be, a broker-dealer, a registered investment advisor, or otherwise registered under the laws of the United States or the United Kingdom, including under the Financial Services and Markets Act 2000 or Senior Managers and Certifications Regime or by the Financial Conduct Authority.

This publication is not, and should not be construed to be, personalized investment advice directed to or appropriate for any particular investor. Any investment should be made only after consulting a professional investment advisor. You are solely responsible for determining whether any investment, investment strategy, security or related transaction is appropriate for you based on your investment objectives, financial circumstances and risk tolerance. You should consult your business, legal, tax or accounting advisors regarding your specific business, legal or tax situation or circumstances.

The information on which this publication is based is believed to be reliable. Nevertheless, the publisher cannot guarantee the accuracy or completeness of the information. This publication contains forward-looking statements, including statements regarding expected continual growth of the industry. The publisher notes that statements contained in the publication that look forward in time, which include everything other than historical information, involve risks and uncertainties that may affect actual results. The logos, services marks and trademarks of the World Platinum Investment Council are owned exclusively by it. All other trademarks used in this publication are the property of their respective trademark holders. The publisher is not affiliated, connected, or associated with, and is not sponsored, approved, or originated by, the trademark holders unless otherwise stated. No claim is made by the publisher to any rights in any third-party trademarks

WPIC Research MiFID II Status

The World Platinum Investment Council (WPIC) has undertaken an internal and external review of its content and services for MiFID II. As a result WPIC highlights the following to the recipients of its research services, and their Compliance/Legal departments:

WPIC research content falls clearly within the Minor Non-Monetary Benefit Category, and can continue to be consumed by all asset managers free of charge. WPIC research can be freely shared across investment organisations.

- 1. WPIC does not conduct any financial instrument execution business. WPIC does not have any market making, sales trading, trading or share dealing activity. (No possible inducement).
- 2. WPIC content is disseminated widely and made available to all interested parties through a range of different channels, therefore qualifying as a "Minor Non-Monetary Benefit" under MiFID II (ESMA/FCA/AMF). WPIC research is made freely available through the WPIC website. WPIC does not have any permissioning requirements on research aggregation platforms.
- 3. WPIC does not, and will not seek, any payment from consumers of our research services. WPIC makes it clear to institutional investors that it does not seek payment from them for our freely available content.

More detailed information is available on the WPIC website: http://www.platinuminvestment.com/investment-research/mifid-ii