PLATINUM PERSPECTIVES

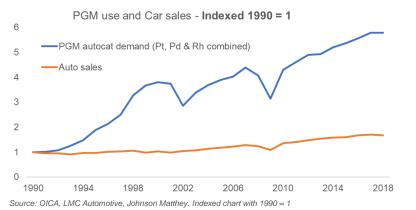
Tighter emissions standards and substitution will drive platinum demand growth despite weaker auto sales

Global light vehicle sales in 2019 are 4.2% lower* than in 2018; which some see as a reason for rising PGM prices to pull back. Historically, **tightened emissions standards rather than increased vehicle sales cause PGM demand growth** (*chart below left*). Between 1990 and 2018 annual car sales rose from c.54 m to c.94 m but PGM use in autocatalysis was up from 2.2 moz per annum to 12.6 moz per annum. China 6 caused autocatalyst loadings growth in an analogous way this year. (*Figure 3, Page 2*)

Flawed emissions control of European diesel cars contributed to the c.40% fall in diesel car annual sales in that market (8.5m to 5.3m) but resulted in platinum use in autocatalysts falling only c.20%. This was due to platinum loadings increasing to meet lower emissions limits in cars and trucks (*chart below right*).

Global light vehicle annual sales of 90.5m (at end-Sep*) compare to 94.4m vehicles sold last year. Although vehicle sales in China fell by 8.7% to 25.3m/y, sales in Europe are up 2.4% to 16.5m/y (*Figure 2, Page 2*) with a slowing decline in diesel share and a higher portion of diesel in Germany, the largest EU market (up 2% to 34% in the first 9m of 2019).**

Total PGM autocatalyst demand growth well above global auto sales growth over 28 years (5.8 times v 1.7 times)



The high price, sustained demand growth and limited supply growth of palladium makes **material platinum demand growth due to substitution almost certain**. Resolving divergent views on the 'when' of this substitution is being helped by several detailed examples of the 'how'. Initial concerns focused on reduced washcoat stability in high temperature gasoline engines. This is said to cause platinum particles to agglomerate more than palladium ones (losing surface area and catalytic efficiency through sintering). This is now shown to be less relevant as substitution can occur first in large, low temperature gasoline V6 and V8 engines in the US, in lower temperature underfloor catalyst bricks in gasoline cars and in palladium-containing diesel autocatalysts. This substitution is sufficient for meaningful platinum demand growth. If platinum replaces only 10% of palladium in these use areas its demand growth will be over 400 koz per annum.

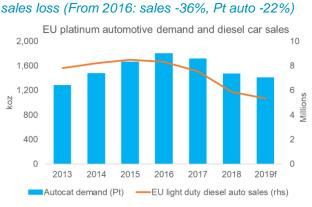
Many investors may have been unaware of palladium use in diesel catalysts when considering substitution by platinum. This substitution has much lower emissions control risk; significantly shortening implementation lead time.

Trevor Raymond Director of Research +44 203 696 8772 traymond@platinuminvestment.com

Brendan Clifford Manager, Investor Development +44 203 696 8778 bclifford@platinuminvestment.com

World Platinum Investment Council www.platinuminvestment.com 64 St James's Street London SW1A 1NF

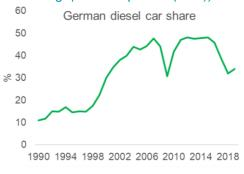
October 2019



Higher car & truck loadings partly offset diesel car

Source: Johnson Matthey, OICA, LMC Automotive, WPIC Research

German diesel car market share recovering. (9m to Sep 2019 (34%))



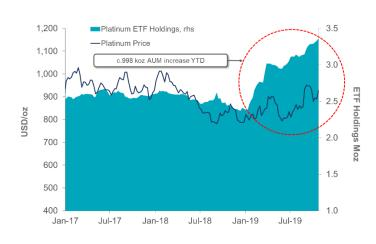
Source: LMC Automotive, WPIC Research

Light duty diesel autocatalysts now contain between 25% (EU) and 50% (US) palladium on average. Johnson Matthey, May 2019

Platinum's attraction as an investment asset arises from:

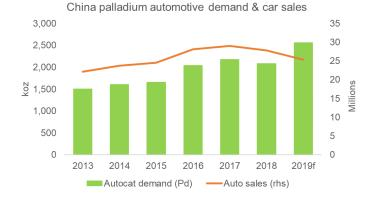
- Supply is relatively constrained with limited investment in new platinum group metal (PGM) mines
- Platinum price is at all-time lows relative to gold and to palladium
- Total PGM demand growth should continue due to increasingly restrictive emissions rules
- Market balance mismatches between palladium and platinum argues for substitution
- Investment demand has surged as institutions begin to factor low price and positive fundamental outlook

Figure 1: Platinum ETF holdings up 998 koz year-to-date



Source: Bloomberg, WPIC Research, as at 31 October 2019

Figure 3: Palladium autocatalyst demand in China is growing despite lower vehicle sales (mostly gasoline)



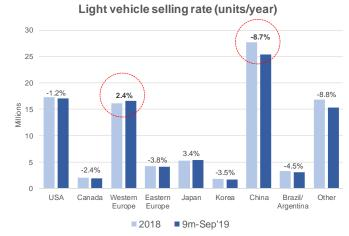
Source: Johnson Matthey, OICA, WPIC Research

Figure 5: Platinum's deep discount to gold remains historically extraordinary



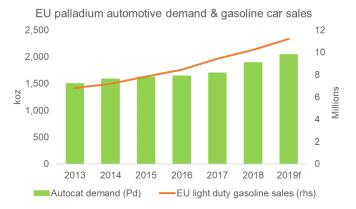
Source: Bloomberg, WPIC Research, as at 31 October 2019

Figure 2: Global light vehicle annualised sales rates in 2018 and 9m to September 2019. World down 4.2% to 90.5m/y



Source: LMC Automotive, WPIC Research

Figure 4: Palladium autocatalyst demand in Europe is growing on lost diesel sales and lower emissions



Source: Johnson Matthey, OICA, WPIC Research

Figure 6: Palladium's price premium to platinum reflects a tight market and highlights the incentive for substitution



Source: Bloomberg, WPIC research, as at 31 October 2019

IMPORTANT NOTICE AND DISCLAIMER: This publication is general and solely for educational purposes. The publisher, The World Platinum Investment Council, has been formed by the world's leading platinum producers to develop the market for platinum investment demand. Its mission is to stimulate investor demand for physical platinum through both actionable insights and targeted development: providing investors with the information to support informed decisions regarding platinum; working with financial institutions and market participants to develop products and channels that investors need.

This publication is not, and should not be construed to be, an offer to sell or a solicitation of an offer to buy any security. With this publication, the publisher does not intend to transmit any order for, arrange for, advise on, act as agent in relation to, or otherwise facilitate any transaction involving securities or commodities regardless of whether such are otherwise referenced in it. This publication is not intended to provide tax, legal, or investment advice and nothing in it should be construed as a recommendation to buy, sell, or hold any investment or security or to engage in any investment strategy or transaction. The publisher is not, and does not purport to be, a broker-dealer, a registered investment advisor, or otherwise registered under the laws of the United States or the United Kingdom, including under the Financial Services and Markets Act 2000 or Senior Managers and Certifications Regime or by the Financial Conduct Authority.

This publication is not, and should not be construed to be, personalized investment advice directed to or appropriate for any particular investor. Any investment should be made only after consulting a professional investment advisor. You are solely responsible for determining whether any investment, investment strategy, security or related transaction is appropriate for you based on your investment objectives, financial circumstances and risk tolerance. You should consult your business, legal, tax or accounting advisors regarding your specific business, legal or tax situation or circumstances.

The information on which this publication is based is believed to be reliable. Nevertheless, the publisher cannot guarantee the accuracy or completeness of the information. This publication contains forward-looking statements, including statements regarding expected continual growth of the industry. The publisher notes that statements contained in the publication that look forward in time, which include everything other than historical information, involve risks and uncertainties that may affect actual results. The logos, services marks and trademarks of the World Platinum Investment Council are owned exclusively by it. All other trademarks used in this publication are the property of their respective trademark holders. The publisher is not affiliated, connected, or associated with, and is not sponsored, approved, or originated by, the trademark holders unless otherwise stated. No claim is made by the publisher to any rights in any third-party trademarks

WPIC Research MiFID II Status

The World Platinum Investment Council (WPIC) has undertaken an internal and external review of its content and services for MiFID II. As a result, WPIC highlights the following to the recipients of its research services, and their Compliance/Legal departments:

WPIC research content falls clearly within the Minor Non-Monetary Benefit Category and can continue to be consumed by all asset managers free of charge. WPIC research can be freely shared across investment organisations.

1. WPIC does not conduct any financial instrument execution business. WPIC does not have any market making, sales trading, trading or share dealing activity. (No possible inducement).

2. WPIC content is disseminated widely and made available to all interested parties through a range of different channels, therefore qualifying as a "Minor Non-Monetary Benefit" under MiFID II (ESMA/FCA/AMF). WPIC research is made freely available through the WPIC website. WPIC does not have any permissioning requirements on research aggregation platforms.

3. WPIC does not, and will not seek, any payment from consumers of our research services. WPIC makes it clear to institutional investors that it does not seek payment from them for our freely available content.

More detailed information is available on the WPIC website: http://www.platinuminvestment.com/investment-research/mifid-ii