# **PLATINUM PERSPECTIVES**



# In 2021, 400 koz more platinum could replace palladium in addition to the 150 koz of expected 'substitution'

Public discussion by automakers and catalyst fabricators to date has focussed on replacing palladium with platinum in catalysts of vehicles already on sale. These substitution efforts started in 2016, driven then by looming palladium shortages and not price differentials. Implementation accelerated once annual cost savings could exceed testing and recertification costs, most likely on larger high-palladium content models. Fabricators expect platinum demand from substitution defined in this way, to be c.150 koz in 2021 increasing to c.1.5 moz in 2025. The North American market was a natural early substitution target because emissions are measured across automaker fleets, with emissions control systems replaced gradually over the 5-10 year lower-limit implementation periods.

However, in Europe and China new lower emissions levels must be met by a specified date. Because Euro 6d and China 6a were implemented by January 2021, all car models to be sold in Europe and China in 2021 had their emissions systems redeveloped over the preceding three years. This meant that platinum could be used in place of palladium with almost no additional engineering, testing or certification costs and with no public disclosure of these proprietary and confidential developments. This means that in 2021 gasoline vehicles expected to be produced in China (21.5 m) and Europe (10.7 m) could already have replaced some palladium with platinum. Our conservative scenario below, assumes that only 20% to 30% of vehicles were considered for a change in metal mix (despite the potential bottom line profit benefit of over \$1bn) and that the portion of palladium replaced by platinum is only 30% (well below the 50% achieved on some vehicles already on sale and the 75% believed possible). This suggests that additional platinum demand in 2021 from pre-launch metal replacement in Europe and China alone could be between 285 koz & 428 koz, adding c.\$500m to OEM profits.

### Trevor Raymond

Director of Research +44 203 696 8772

traymond@platinuminvestment.com

#### **David Wilson**

Manager, Investment Research +44 203 696 8786

dwilson@platinuminvestment.com

#### **Brendan Clifford**

Head of Institutional Distribution +44 203 696 8778

bclifford@platinuminvestment.com

World Platinum Investment Council
<a href="https://www.platinuminvestment.com">www.platinuminvestment.com</a>
Foxglove House, 166 Piccadilly

London W1J 9EF

March 2021

## Platinum replacing palladium prior to new gasoline vehicle launches could add over 400 koz to platinum demand in 2021

	Europe	China	Total
	2021	2021	2021
Vehicles (000s)	10,711	21,559	32,270
Annual palladium volume (koz)	1,977	2,774	4,751
Share selected for replacement (%)	20% - 30%	20% - 30%	20% - 30%
Share of Pt replacing Pd (%)	30%	30%	30%
Total annual Pt impact (koz)	119 - 178	166 - 250	285 - 428
Automaker saving (\$ mn)	\$144 - \$216	\$202 - \$303	\$346 - \$519

Source: OICA, LMC, China Auto Information.net, Bloomberg, WPIC Research

### Platinum's deep discounts to palladium continue to drive more replacement.



Source: Bloomberg, WPIC Research

This new-vehicle annual platinum demand is additional to the 'substitution' on existing vehicles described in the first paragraph of this note. Any prelaunch platinum for palladium replacement prior to 2021, driven by growing platinum discounts, would not have been easily visible in published platinum demand data due to the Dieselgate-driven fall in the diesel passenger portion in Europe and, the pandemic-driven lower vehicle sales.

We believe levels of platinum replacing palladium in China could rise quicker than elsewhere as the automakers in China, state-owned JVs, do not have a forward book to soften price impacts as is the case in Europe and North America. The cost of palladium in autocatalysts in China alone has risen from \$2.1 billion in 2018 to \$5.7 billion in 2020.

Once platinum has replaced palladium in a catalyst, which is a bespoke match per vehicle model platform, the associated annual demand remains in place each year for the c.7-year life of the platform. If Pt and Pd prices moved to parity, removing the financial incentive to replace palladium, the annual platinum demand level would be sustained over the platform life.

#### Platinum's attraction as an investment asset arises from:

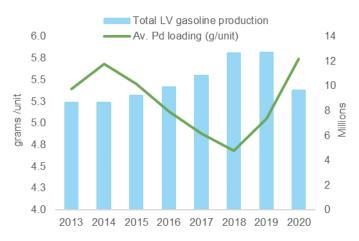
- Supply is relatively constrained with limited investment in new platinum group metal (PGM) mines
- Platinum price is near all-time lows relative to gold and at record lows relative to palladium
- Total PGM demand growth should continue due to increasingly restrictive emissions rules
- Market balance and price mismatches between palladium and platinum drives substitution
- Investment demand has surged as institutions begin to factor low price and positive fundamental outlook

Figure 1: Key auto market emissions regulations are driving higher autocatalyst PGM loadings, adding to substitution and replacement pressure

Full Country/Region Regulation implementation 6d Temp (RDE1) Sep-2019 ΕU 6d (RDE2) Jan-2021 India Bharat VI 2020 6a (LV) Jan-2021 China 6b (LV) Jul-2023 Jul-2021 VI a (HD) 2017-2025 USA Tier 3

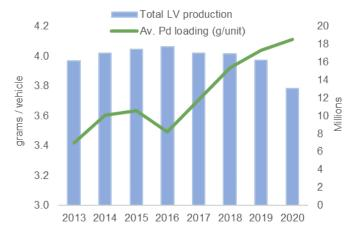
Source: Johnson Matthey, WPIC Research

Figure 3: Estimated European gasoline LV autocatalyst loadings are up by c.23% since 2018, reversing the impact of thrifting seen in previous years



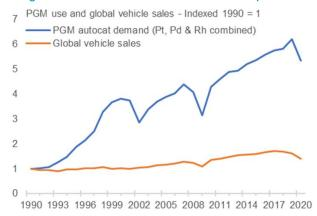
Source: Johnson Matthey, ACEA, OICA, LMC Automotive, WPIC Research

Figure 5: The gradual introduction of US Tier 3 emissions regulations has seen North American gasoline LV average loadings rise by c.18% since 2016



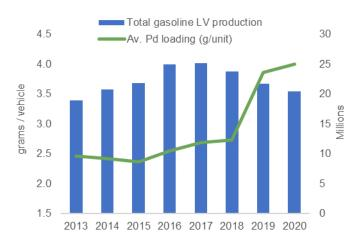
Source: Johnson Matthey, OICA, LMC Automotive, WPIC Research

Figure 2: Since 1990 PGM autocatalyst demand has risen 5.3 times while global auto sales rose 1.4 times, as tighter emissions controls have been implemented



Source: Johnson Matthey, OICA, LMC Automotive, WPIC Research

Figure 4: Chinese average gasoline LV autocatalyst Pd loadings up c.47% ahead of full implementation of China 6b emissions regulations



Source: Johnson Matthey, China Auto Information.net, WPIC Research

Figure 6: Hybrid passenger cars with diesel/gasoline ICE engines continue to significantly outsell BEV in Europe, supporting PGM demand growth



Source: ACEA, WPIC Research

IMPORTANT NOTICE AND DISCLAIMER: This publication is general and solely for educational purposes. The publisher, The World Platinum Investment Council, has been formed by the world's leading platinum producers to develop the market for platinum investment demand. Its mission is to stimulate investor demand for physical platinum through both actionable insights and targeted development: providing investors with the information to support informed decisions regarding platinum; working with financial institutions and market participants to develop products and channels that investors need.

This publication is not, and should not be construed to be, an offer to sell or a solicitation of an offer to buy any security. With this publication, the publisher does not intend to transmit any order for, arrange for, advise on, act as agent in relation to, or otherwise facilitate any transaction involving securities or commodities regardless of whether such are otherwise referenced in it. This publication is not intended to provide tax, legal, or investment advice and nothing in it should be construed as a recommendation to buy, sell, or hold any investment or security or to engage in any investment strategy or transaction. The publisher is not, and does not purport to be, a broker-dealer, a registered investment advisor, or otherwise registered under the laws of the United States or the United Kingdom, including under the Financial Services and Markets Act 2000 or Senior Managers and Certifications Regime or by the Financial Conduct Authority.

This publication is not, and should not be construed to be, personalized investment advice directed to or appropriate for any particular investor. Any investment should be made only after consulting a professional investment advisor. You are solely responsible for determining whether any investment, investment strategy, security or related transaction is appropriate for you based on your investment objectives, financial circumstances and risk tolerance. You should consult your business, legal, tax or accounting advisors regarding your specific business, legal or tax situation or circumstances.

The information on which this publication is based is believed to be reliable. Nevertheless, the publisher cannot guarantee the accuracy or completeness of the information. This publication contains forward-looking statements, including statements regarding expected continual growth of the industry. The publisher notes that statements contained in the publication that look forward in time, which include everything other than historical information, involve risks and uncertainties that may affect actual results. The logos, services marks and trademarks of the World Platinum Investment Council are owned exclusively by it. All other trademarks used in this publication are the property of their respective trademark holders. The publisher is not affiliated, connected, or associated with, and is not sponsored, approved, or originated by, the trademark holders unless otherwise stated. No claim is made by the publisher to any rights in any third-party trademarks

### WPIC Research MiFID II Status

The World Platinum Investment Council (WPIC) has undertaken an internal and external review of its content and services for MiFID II. As a result, WPIC highlights the following to the recipients of its research services, and their Compliance/Legal departments:

WPIC research content falls clearly within the Minor Non-Monetary Benefit Category and can continue to be consumed by all asset managers free of charge. WPIC research can be freely shared across investment organisations.

- 1. WPIC does not conduct any financial instrument execution business. WPIC does not have any market making, sales trading, trading or share dealing activity. (No possible inducement).
- 2. WPIC content is disseminated widely and made available to all interested parties through a range of different channels, therefore qualifying as a "Minor Non-Monetary Benefit" under MiFID II (ESMA/FCA/AMF). WPIC research is made freely available through the WPIC website. WPIC does not have any permissioning requirements on research aggregation platforms.
- 3. WPIC does not, and will not seek, any payment from consumers of our research services. WPIC makes it clear to institutional investors that it does not seek payment from them for our freely available content.

More detailed information is available on the WPIC website: http://www.platinuminvestment.com/investment-research/mifid-ii