PLATINUM PERSPECTIVES

FCVs represent material long-term platinum demand

Current Fuel Cell Vehicle plans, in aggregate, look material for platinum demand in the coming years. Fuel cell electric vehicles' (FCV or FCEV) role in the world's transportation mix remains a topic of some debate. We analysed major FCV initiatives (listed in the table below and incorporated in the adjacent chart) and concluded that they could boost annual platinum demand by more than 40 koz by 2025. While not yet a game changer for platinum, our scenario provides a conservative base from which to monitor the impact on platinum of FCV adoption in the coming years. Not surprisingly, Japan and China dominate FCV growth. Should FCV cost of ownership match those of battery electric vehicles (BEVs or BVs) and hydrogen (H₂) filling points proliferate, we see significant upside to this scenario.

400,000 FCVs by 2025. The global FCV fleet today, remains modest at about 10k vehicles, over half of which are in California, arguably the region with the most ambitious decarbonization goals (zero carbon by 2045). The world's two largest programmes with specific FCV targets are China's technology roadmap, which envisions 50k FCVs by 2025 (1 mn by 2030), and Japan's plan to achieve 200k by 2025. Japan in the near term should drive an inflection point in the global FCV fleet as it ramps up production ahead of the country's 2020 goal of 40k. South Korea, Europe and California take a different approach, focusing on H₂ refuelling infrastructure buildout to foster FCV ownership rather than setting specific fleet targets. As H₂ infrastructure expands in these markets, we forecast steady FCV fleet growth with California, South Korea, and Europe reaching a combined 150k fleet by 2025.

FCV programs for major regions are material in aggregate; Asian markets have taken the lead

Country/Region Programme	
China	3k buses by 2020; 12%* 2020 vehicle sales as NEVs (incl FCVs); 300 H ₂ stations and 50k FCVs by 2025; 1k H ₂ stations and 1 mn FCVs by 2030
Japan	100 $\rm H_2$ stations, 40k FCVs by 2020; 320 stations, 200k FCVs by 2025
South Korea	310 $\rm H_2$ stations, 15k FCVs and 1k $\rm H_2$ buses by 2022
Europe	100 $\rm H_2$ stns by 2019; 600 $\rm H_2$ buses by 2022**; 400 $\rm H_2$ stns by 2023

 California
 100 H₂ stns by 2020; 200 H₂ stns by 2025; 1,000 H₂ stns by 2030

 * 12% NEV by the California regulatory (CARB) methodology, equating to <12% of vehicle sales;</td>

 ** Demmark is to receive 200 buses by 2020 - the balance to be sent to the UK and Latvia Sources: China's "Energy Saving and New Energy Vehicle Technology Roadmap"; Korean Ministry of Trade, Industry and Energy; EU's Innovation and Networks Executive Agency; H2 Mobility JV; Japan's JHyM, California Clean Air Board, WPIC Research.



Trevor Raymond Director of Research +44 203 696 8772 traymond@platinuminvestment.com

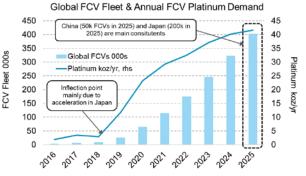
C. Nicolaj Sebrell, CFA Manager, Investment Research +44 203 696 8781

nsebrell@platinuminvestment.com World Platinum Investment Council

www.platinuminvestment.com 64 St James's Street London SW1A 1NF

December 2018

Platinum impact of identifiable FCV programs should become significant in a few years



Note: Fuel cell electric vehicle numbers are for total on-road fleet (cumulative); Source: WPIC Research.

Platinum is no longer an important cost line for FCVs, in our view. Platinum loadings for the latest generation of FCVs are estimated to be about 15g per vehicle, equating to less than 1% of the value of a typical FCV. Mercedes Benz reported a 90% reduction in platinum content from its B-Class F-Cell (available first in 2010), to the current GLC F-Cell SUV. GM stated that in its latest generation FCV, the ZH2 military pick-up truck, it achieved a platinum loading "in the 12-gram range". We currently model further reductions, reaching about 10g (the US DoE's target for 80kw fuel cell) before 2030.

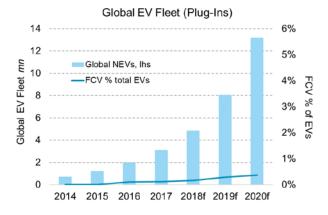
To achieve greater FCV penetration, lower FCV prices and more charging infrastructure are key. Popular BEVs Tesla Model 3 (the base model with a 220-mile range), Chevrolet Bolt and Nissan Leaf all retail for below \$39,000, compared to the most popular FCV, the Toyota Mirai, retailing for \$57,500. Were price parity to be achieved, the upside could be dramatic. Scarce H₂ refuelling infrastructure is a second challenge that is being addressed gradually. Favouring FCVs are their significantly faster refuelling time and greater range. As scale and technology improve, FCV prices should close the gap with BVs, especially on a range-adjusted basis.

Platinum Perspectives – December 2018

Platinum's attraction as an investment asset arises from:

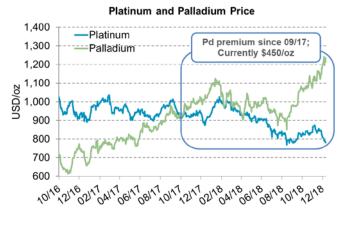
- Supply is relatively constrained with limited investment going into new PGM mines
- Platinum appears undervalued relative to gold and palladium
- Total platinum group metal (PGM) demand continues to grow
- Growing automotive PGM demand argues for potential substitution of palladium by platinum
- Managed money positioning looks to be improving

Figure 1: While FCVs are a small portion of total EVs, there is significant upside as infrastructure is built out



Source: IEA, InsideEVs, WPIC Research

Figure 3: Palladium's price premium to platinum reflects a tight market and is unlikely to be long-term sustainable



Source: Bloomberg, WPIC Research

Figure 3: Similar to platinum's discount to palladium, the discount to gold is at an all-time high

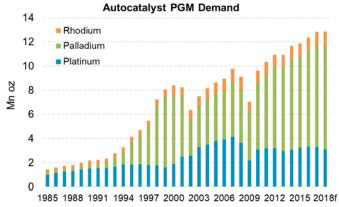


Platinum Premium / Discount to Gold

Figure 2: Rising PGM autocat demand is carried mainly by palladium, presenting a potential availability challenge

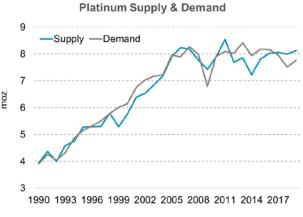
World Platinum

Investment Council



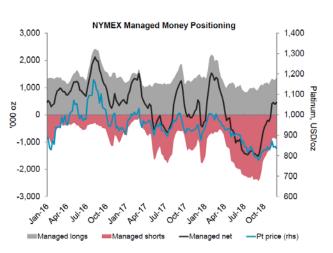
Source: Johnson Matthey, WPIC Research

Figure 4: Platinum is expected to see a supply surplus on the order of 500 koz this year and next



Source: Johnson Matthey, WPIC Research

Figure 6: NYMEX net positioning has improved



Source: Bloomberg, WPIC Research

Source: Bloomberg, WPIC Research

IMPORTANT NOTICE AND DISCLAIMER: This publication is general and solely for educational purposes. The publisher, The World Platinum Investment Council, has been formed by the world's leading platinum producers to develop the market for platinum investment demand. Its mission is to stimulate investor demand for physical platinum through both actionable insights and targeted development: providing investors with the information to support informed decisions regarding platinum; working with financial institutions and market participants to develop products and channels that investors need.

This publication is not, and should not be construed to be, an offer to sell or a solicitation of an offer to buy any security. With this publication, the publisher does not intend to transmit any order for, arrange for, advise on, act as agent in relation to, or otherwise facilitate any transaction involving securities or commodities regardless of whether such are otherwise referenced in it. This publication is not intended to provide tax, legal, or investment advice and nothing in it should be construed as a recommendation to buy, sell, or hold any investment or security or to engage in any investment strategy or transaction. The publisher is not, and does not purport to be, a broker-dealer, a registered investment advisor, or otherwise registered under the laws of the United States or the United Kingdom, including under the Financial Services and Markets Act 2000 or Senior Managers and Certifications Regime or by the Financial Conduct Authority.

This publication is not, and should not be construed to be, personalized investment advice directed to or appropriate for any particular investor. Any investment should be made only after consulting a professional investment advisor. You are solely responsible for determining whether any investment, investment strategy, security or related transaction is appropriate for you based on your investment objectives, financial circumstances and risk tolerance. You should consult your business, legal, tax or accounting advisors regarding your specific business, legal or tax situation or circumstances.

The information on which this publication is based is believed to be reliable. Nevertheless, the publisher cannot guarantee the accuracy or completeness of the information. This publication contains forward-looking statements, including statements regarding expected continual growth of the industry. The publisher notes that statements contained in the publication that look forward in time, which include everything other than historical information, involve risks and uncertainties that may affect actual results. The logos, services marks and trademarks of the World Platinum Investment Council are owned exclusively by it. All other trademarks used in this publication are the property of their respective trademark holders. The publisher is not affiliated, connected, or associated with, and is not sponsored, approved, or originated by, the trademark holders unless otherwise stated. No claim is made by the publisher to any rights in any third-party trademarks

WPIC Research MiFID II Status

The World Platinum Investment Council (WPIC) has undertaken an internal and external review of its content and services for MiFID II. As a result, WPIC highlights the following to the recipients of its research services, and their Compliance/Legal departments:

WPIC research content falls clearly within the Minor Non-Monetary Benefit Category, and can continue to be consumed by all asset managers free of charge. WPIC research can be freely shared across investment organisations.

1. WPIC does not conduct any financial instrument execution business. WPIC does not have any market making, sales trading, trading or share dealing activity. (No possible inducement).

2. WPIC content is disseminated widely and made available to all interested parties through a range of different channels, therefore qualifying as a "Minor Non-Monetary Benefit" under MiFID II (ESMA/FCA/AMF). WPIC research is made freely available through the WPIC website. WPIC does not have any permissioning requirements on research aggregation platforms.

3. WPIC does not, and will not seek, any payment from consumers of our research services. WPIC makes it clear to institutional investors that it does not seek payment from them for our freely available content.

More detailed information is available on the WPIC website: http://www.platinuminvestment.com/investment-research/mifid-ii