PLATINUM PERSPECTIVES



Steady bar & coin demand underpins rocketing ETFs

Bar & coin and ETF demand are important to the platinum investment case as we look further into 2019. Investment demand, i.e. net growth in investment holdings, is a volatile but important component of total demand, comprising on average 4%, ranging from 11% in 2013 to 0% last year. Given the low current platinum price and the spectacular 2019 year-to-date growth in ETF holdings, it is worth looking at the relative roles of owned and exchanged traded investment in physical platinum. Traditionally, retail investors accessed the market through coins and small bars, but now also use ETFs, fractional ownership of large (good delivery) bars and accumulation plans. Institutional investors use vaulted large bars (dominant prior to the launch of physically backed platinum ETFs in 2007) and ETFs. The 15 listed ETFs across global markets facilitate rapid and liquid growth in platinum investment. At 690 koz, ETF demand for Q1'19 is already 30% higher than our previously published investment demand forecast for 2019.

Bar & coin have been a consistent platinum demand source, averaging almost 300 koz p.a. since 2013. Bar & coin demand, in absolute terms and relative to total demand, is shown below left. Investing in small retail bars and coins incurs a premium for manufacturing costs and they often attract sales tax. Nonetheless, bars & coins remain attractive to many retail investors with long-term portfolios, with the low platinum price and heavy discount to gold supporting strong demand in recent years.

Trevor Raymond

Director of Research +44 203 696 8772

traymond@platinuminvestment.com

Brendan Clifford

Manager, Investor Development +44 203 696 8778

bclifford@platinuminvestment.com

World Platinum Investment Council
www.platinuminvestment.com
64 St James's Street
London SW1A 1NF

April 2019

Bar & coin demand volume has been consistently positive, averaging over 4% of total demand



Bar & coin act as a stabiliser within investment demand bolstering or offsetting ETF changes



Platinum investment can quickly turn an oversupplied market into a tight one. A small change in platinum investment demand can have a relatively significant effect on the platinum market. The platinum surplus for 2018 was 9% of demand, in a year when investment was almost zero. Q1'19 ETF demand alone (shown above right) has already exceeded the 2018 surplus. The rapid growth in ETF holdings in 2019, almost certainly institutional, may well indicate recognition of a combination of positive demand growth signals, most notably the case for platinum's use in gasoline cars, platinum's rising price and the potential for supply disruption.

Globally-recognised producers like the UK's The Royal Mint, the US Mint, the Royal Canadian Mint and China Gold Coin Corporation will produce platinum coins in 2019. While the American Eagle (US), Maple Leaf (Canada), Philharmonic (Austria) and Britannia (UK) might be the best-known platinum coins, there are also sought-after platinum coins minted in Australia, South Africa and China, among others. WPIC works with numerous partners to continue providing new and interesting retail products, steadily increasing demand for these high-quality products.

Strong ETF AUM growth YTD, reaching 3 moz, highest since 2014



Source: Bloomberg, WPIC Research

Platinum in six charts - April 2019



Platinum's attraction as an investment asset arises from:

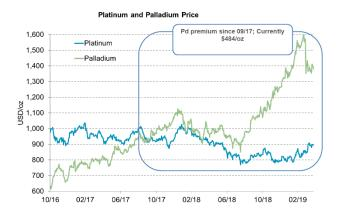
- Supply is relatively constrained with limited investment in new platinum group metal (PGM) mines
- Platinum price is at all-time lows relative to gold and palladium
- Total PGM demand growth should continue on increasingly restrictive emissions rules
- Market balance mismatches between palladium and platinum argues for substitution
- Managed money positioning has significant room to improve

Figure 1: Platinum's ETF holdings increased by 690 koz in Q1, 2019



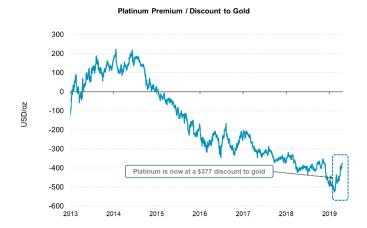
Source: Bloomberg, WPIC Research

Figure 3: Palladium's price premium to platinum reflects a tight market and highlights the potential for substitution



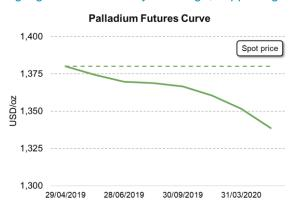
Source: Bloomberg, WPIC Research

Figure 5: Similar to platinum's discount to palladium, the discount to gold has narrowed to \$377/oz



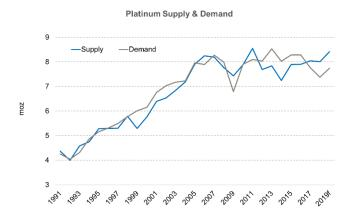
Source: Bloomberg, WPIC Research

Figure 2: Sustained backwardation in the palladium market highlights the availability challenge, supporting switching



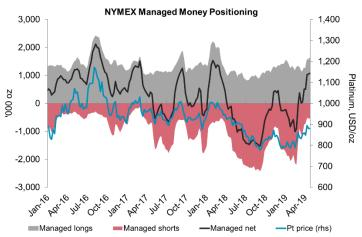
Source: Johnson Matthey, WPIC Research

Figure 4: The platinum surplus in 2018 was forecast in March to be repeated in 2019; ETFs may alter this



Source: Johnson Matthey, SFA, WPIC Research

Figure 6: NYMEX positioning shows reduced short and growing long positioning in 2019



Source: Bloomberg, WPIC Research

IMPORTANT NOTICE AND DISCLAIMER: This publication is general and solely for educational purposes. The publisher, The World Platinum Investment Council, has been formed by the world's leading platinum producers to develop the market for platinum investment demand. Its mission is to stimulate investor demand for physical platinum through both actionable insights and targeted development: providing investors with the information to support informed decisions regarding platinum; working with financial institutions and market participants to develop products and channels that investors need.

This publication is not, and should not be construed to be, an offer to sell or a solicitation of an offer to buy any security. With this publication, the publisher does not intend to transmit any order for, arrange for, advise on, act as agent in relation to, or otherwise facilitate any transaction involving securities or commodities regardless of whether such are otherwise referenced in it. This publication is not intended to provide tax, legal, or investment advice and nothing in it should be construed as a recommendation to buy, sell, or hold any investment or security or to engage in any investment strategy or transaction. The publisher is not, and does not purport to be, a broker-dealer, a registered investment advisor, or otherwise registered under the laws of the United States or the United Kingdom, including under the Financial Services and Markets Act 2000 or Senior Managers and Certifications Regime or by the Financial Conduct Authority.

This publication is not, and should not be construed to be, personalized investment advice directed to or appropriate for any particular investor. Any investment should be made only after consulting a professional investment advisor. You are solely responsible for determining whether any investment, investment strategy, security or related transaction is appropriate for you based on your investment objectives, financial circumstances and risk tolerance. You should consult your business, legal, tax or accounting advisors regarding your specific business, legal or tax situation or circumstances.

The information on which this publication is based is believed to be reliable. Nevertheless, the publisher cannot guarantee the accuracy or completeness of the information. This publication contains forward-looking statements, including statements regarding expected continual growth of the industry. The publisher notes that statements contained in the publication that look forward in time, which include everything other than historical information, involve risks and uncertainties that may affect actual results. The logos, services marks and trademarks of the World Platinum Investment Council are owned exclusively by it. All other trademarks used in this publication are the property of their respective trademark holders. The publisher is not affiliated, connected, or associated with, and is not sponsored, approved, or originated by, the trademark holders unless otherwise stated. No claim is made by the publisher to any rights in any third-party trademarks

WPIC Research MiFID II Status

The World Platinum Investment Council (WPIC) has undertaken an internal and external review of its content and services for MiFID II. As a result, WPIC highlights the following to the recipients of its research services, and their Compliance/Legal departments:

WPIC research content falls clearly within the Minor Non-Monetary Benefit Category and can continue to be consumed by all asset managers free of charge. WPIC research can be freely shared across investment organisations.

- 1. WPIC does not conduct any financial instrument execution business. WPIC does not have any market making, sales trading, trading or share dealing activity. (No possible inducement).
- 2. WPIC content is disseminated widely and made available to all interested parties through a range of different channels, therefore qualifying as a "Minor Non-Monetary Benefit" under MiFID II (ESMA/FCA/AMF). WPIC research is made freely available through the WPIC website. WPIC does not have any permissioning requirements on research aggregation platforms.
- 3. WPIC does not, and will not seek, any payment from consumers of our research services. WPIC makes it clear to institutional investors that it does not seek payment from them for our freely available content.

More detailed information is available on the WPIC website: http://www.platinuminvestment.com/investment-research/mifid-ii